

# Series 8XXX Collet Elevator Sockets on .300 [7.62] and .600 [15.24] Centers

### FEATURES:

 Ideal for elevating devices (displays, switches, etc.) to desired level with .240 to 1.250 [6.10 to 31.75] height extension.

### **SPECIFICATIONS:**

- Standard socket body spacer are black UL 94V-0 Glass Filled 4/6 Nylon.
- Pin body is Brass Alloy 360 1/2 hard per UNS C36000 ASTM-B16-00.
- Pin body plating is either 10μ [.25μm] min. Gold per MIL-G-45204 or 200μ [5.08μm] min. 93/7 Tin/Lead per ASTM B545 or 200μ [5.08μm] min. Tin per ASTM B545 Type 1 over 100μ [2.54μm] min. Nickel per SAE-AMS-QQ-N-290.
- 4-fingered collet contact is Beryllium Copper Alloy per UNS C17200 ASTM-B194-01.
- Contact plating is 30μ [.76μm] min. Gold per MIL-G-45204 over 50μ [1.27μm] min. Nickel per SAE-AMS-QQ-N-290.
- · Contact current rating=3 Amps.
- Operating temperature= -67°F to 221°F [-55°C to 105°C].
- Insertion Force=180 grams/pin; Withdrawal Force=90 grams/pin; Normal Force=140 grams/pin; based on a .018 [.46] diameter test lead.
- Accepts leads .015-.025 [.38-.64] in diameter, .110-.150 [2.79-3.81] long.

### **MOUNTING CONSIDERATIONS:**

Suggested PCB hole size=.035 ± .002 [.89 ± .05] dia.

# ALL DIMENSIONS: INCHES [MILLIMETERS]

All tolerances ± .005 [.13] unless otherwise specified

SPACER TYP. 2 PLCS

"Z"

[3.56]


"W"=NO. OF PINS PER ROW X .100 [2.54]

"W" .

"X" ± .003[.08]

.100 ± .003 [ 2.54 ± .08 ] TOL. NON-CUM.

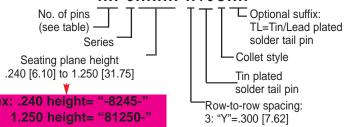
"X"=(NO. OF PINS PER ROW - 1) X .100 [2.54]



Note: Aries specializes in custom design and production. In addition to the standard products shown on this page, special materials, platings, sizes, and configurations can be furnished, depending on quantities. Aries reserves the right to change product specifications without notice.

# **ORDERING INFORMATION**

## XX-8XXXX-X10CXX



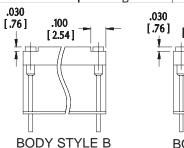
6: "Y"=.600 [15.24]

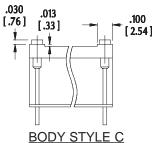
Consult Data Sheet No. 13007 for collet elevator sockets on .200

Consult Data Sheet No. 13006 for elevator sockets with bifurcated contacts.

[5.08] centers.

Centers "Y"	Dim "7"	Body Style	Available Sizes
.300 [7.62]	.400 [10.16]	С	6 thru 20
		В	22 thru 40
.600 [15.24]	.700 [17.78]	С	6 thru 40
		В	42 thru 48
.030 [.76] .100 [2.54] — [.76] [.33] — [-76]			







Frenchtown, NJ USA TEL: (908) 996-6841

CONTACT DETAIL

150

±.003[.08]

.240 - 1.250

[6.10 - 31.75]

±.010[.25]

Ø.025 ±.002 [.64 ±.05] 3.81]

.100

2.54]

FAX: (908) 996-3891





13008 REV.E