

Gore-Shield.

GS2100 EMI GASKETS

Spaceflight and Military Approved

Summary

GORE-SHIELD® GS2100 is a conductive, adhesive backed, EMI gasketing material that is moderately soft and is approved for spaceflight and military applications.

GORE-SHIELD® GS2100 can be supplied in die cut part forms or in slit width rolls. Slit width material is ideal for manual "peel and stick" EMI gasketing applications.

GORE-SHIELD® GS2100 consists of a carbon filled cellular PTFE matrix, a conductive pressure sensitive adhesive, and a PET carrier film (See Figure 1).

APPLICATIONS

EMI shielding for wireless infrastructure and microwave equipment, high frequency cable connectors, and telecommunications equipment in addition to high frequency portable electronic devices.

DESIGN CONSIDERATIONS

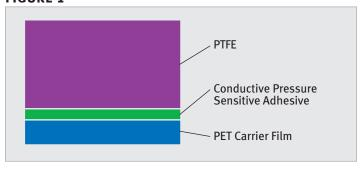
When optimizing a gasket shielding solution, consider the housing design as well as the EMI gasket performance.

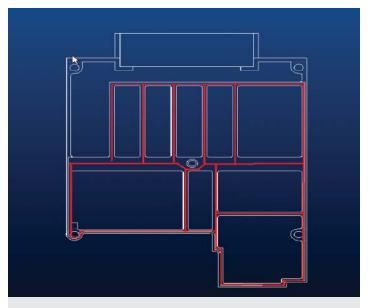
Important considerations in the housing design include flatness, surface roughness, material type, rigidity, contact area, tolerance take-up, conductivity, fastener type, and fastener locations.

Key factors in an EMI gasket included softness, tolerance take-up, conductivity (DC resistance), and shielding effectiveness both before and after Accelerated Life Testing (ALT).

Gore application engineers can provide expert design assistance and rapid prototyping for your EMI shielding needs. Contact Gore for additional information.

FIGURE 1





FEATURES AND BENEFITS

- Global spaceflight and military approvals
- Proven shielding effectiveness
- Excellent reliability through Accelerated Life Testing (ALT)
- Flame Retardant (UL-94 V-0)
- Broad temperature range (-45°C 120°C)
- · Maintains environmental seal

THICKNESS OPTIONS

mm
0.25
0.51
1.02
1.52
2.03
2.54
2.92

ROHS STATUS*

RoHS Material	Pass/Fail
Lead (Pb)	Pass
Cadmium (Cd)	Pass
Hexavalent Chromium (Cr6)	Pass
Mercury (Hg)	Pass
Bromine Compounds	Pass

*W. L. Gore & Associates declares that we do not intentionally add substances listed in Directive 2002/95/EU to GORE-SHIELD® GS2100 EMI Gasket Foam. Independent lab test have been performed and results are available upon request.



Gore-Shield.

GS2100 EMI GASKETS

NOMINAL MATERIAL PROPERTIES

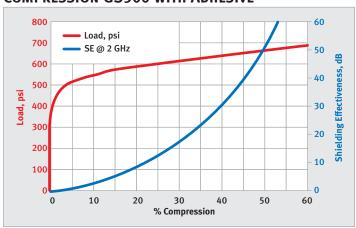
Hardness	(Shore A) 45
Density (gm/cc)	0.34
Operating Temperature Range (with adhesive)	−45°C − 90°C
Fire Safety Rating (UL94)	V-0

ELECTRICAL PROPERTIES

Volume Resistivity	1.5 ohm-cm @ 500psi, Ag electrodes
Shielding Effectiveness (with adhesive)	>50dB @1GHz (ARP 1705 Method)

Military Specifications and Standards	
DEF STAN 59-103	EMI/EMP Gasket Components
DESC 92017	Gaskets, EMI/RFI Shielding, Expanded PTFE
MIL-G-83528	Gasketing Material, Conductive Elastomer, Shielding Gasket, EMI/RFI
MIL-STD-810	Environmental Test Methods and Engineering Guidelines
MIL-STD-285	Attenuation Measurements for Enclosures
Underwriter's Laboratory Inc. Test Methods	
UL94 V-0	Flammability Test for Materials

LOAD AND SHIELDING EFFECTIVENESS VS. % COMPRESSION GS500 WITH ADHESIVE



APPLICABLE SPECIFICATIONS AND STANDARDS

ASTM Standard Test Methods	
F38 Mtd B	Creep Relaxation
F37	Sealability of Gasket Materials
D1622	Specific Gravity
F104	Contaminant Resistance
D395	Compression Set
F36	Compressibility and Recovery Gasket Materials
D2240	Durometer Hardness
E595	Outgassing in a Vacuum

European Space Agency Specifications and Standards	
ESA PSS-01-702 NASA ASTM-E-595	Total Mass Loss and Collected VolatileCondensable Materials from Outgassing in a Vacuum
British Standard Specifications	
BS 903	Methods of Testing Vulcanized Rubber
BS 2011	Environmental Testing
BS 3G100	General Requirements for Part 2, Section 3 Equipment for Use in Sub-Section 3.12 Aircraft, Environmental Conditions, Fluid Contamination
BS 5713	UV Resistance Part 106.4 Method 3

PERFORMANCE AGAINST STANDARDS

General

Shipped material shall be capable of meeting the performance characteristics specified herein, when test against the following methods.

Volume Reisistivity	
DESC 92017	<1.5 ohm cm (0.25mm thick,
MIL-G-83528	3.45 MPa (500 psi) load
Shielding Effectiveness	
DESC 92017 MIL-G-83528	"E" field – 100dB 200MHz to 18GHz
Electromagnetic Discharge	
Charge <150 volts 25°C, 45% R.H. Loss less than 100 volts within 0.5 sec	Pass
Electromagnetic Pulse (EM	P) Survivability
DEF STAN 59-103	Pass
Reusability for EMI Seal	
MIL-G-83528	Pass (>80db after 10 closings)
Temperature Operating Rai	nge
Without Adhesive	-200°C - +200°C
With Adhesive	-45°C - +90
Density/Specific Gravity	
ASTM-D 1622-88	0.34g/cc
Corrosion Resistance	
DEF STAN 59-103	Pass
Outgassing	
ASTM-E-595 and ESA PSS-01-702	Pass (<1% mass loss)
Contaminant Resistance	
DESC 92017, MIL-G- 83528, BS 3G1000 Part 2, and DEF STAN 59-103 Part 3/1	Pass
Vibration Resistance	
DESC 92017 and MIL-G- 83528	Pass
Water Seal	
DEF STAN 59-103 Part 3	Pass
Accelerated Life (Heat Agin	g)
MIL-G-83528 and DEF STAN 59-103 Part 3/1	Pass
Mold Growth	
BS2011 Part 2-1J	None

W. L. Gore & Associates, Inc.

North America 1 (800) 445-GORE (4673) **Europe** +49 9144 6010 +44 1382 561511

International 1 (302) 292-5100

China: Beijing +86 10 6510 2980

China: Shanghai +86 21 6247 1999 **China: Shenzhen** +86 755 8359 8262

GORE and designs are trademarks of W. L. Gore & Associates, Inc. ©2006 W. L. Gore & Associates, Inc.



gore.com/emi

More international phone numbers can be found at gore.com/phone

Japan +81 33 570 8712

Korea 712 +82 2 393-3411 **Taiwan** +886 2 8771 7799 +65

Singapore +65 6 733 2882